

4 Pad Version - 4.0 x 2.5 x 0.8mm

Features

Small size

Tight tolerance and Stability

RoHS compliant

General Specification

Туре	SMD 4.0 x 2.5 - 4 Pads
Frequency Range	15.000MHz to 40.000MHz
Frequency Tolerance at 25°C	<u>+</u> 30ppm *
Frequency Stability	<u>+</u> 30ppm *
Operating Temperature	-10°C to +60°C *
Load Capacitance	8pF to 32pF / Series
Shunt Capacitance	7pF max *
Storage Temperature	-40°C to +85°C *
Drive Level	100μW *
Aging	± 5ppm max first year *

^{*} Can be changed according to Customer's requirement.

• Drive Level Codes (μW)

I	A = 100	B = 200	D = 50	E = 300	G = 500	I=10
	A = 100	B = 200	D = 30	E = 300	G = 300	1-10

Load Capacitance Codes

12pF = A	12.5pF = B	14pF = C	16pF = D	17pF = E	18pF = F
20pF = G	25pF = H	30pF= I	32pF = J	33pF = K	Series = L
13pF = M	27pF = N	50pF = O	10pF = P	15pF = Q	22pF = R
15.8pF = S	8.5pF = T	8.2pF = U	40pF = V	9pF = W	11pF = X
13.8pF = Y	19.6pF = Z	6pF = a	7pF = d	8pF = e	19pF = f

• Operating Temperature Codes(°C)

A = -10 to +60	B = -20 to +70	C = -10 to +70	I = -40 to +85	X = -30 to +80	W = -10 to +50

Pls contact us for the parameters you could not find in these tables.

Website: www.newxtal.com Email: hkcrystal@incnets.com

• Frequency Tolerance & Frequency Stability Codes (ppm)

P = + 10	S = + 20	T = + 30	U = + 50	V = + 100	$W = \pm 5$
1 - 10	5 - 20	1 - 50	<u> </u>	<u> </u>	,, <u> </u>

• Frequency Stability vs. Operating Temperature

	<u>+</u> 10ppm	<u>+</u> 20ppm	<u>+</u> 30ppm	<u>+</u> 50ppm	<u>+</u> 100ppm
-10°C-+60°C	·	·	•	\odot	\odot
-10℃- +70℃	·	·	•	\odot	·
-20°C- +70°C	·	·	•	•	·
-40°C- +85°C			\odot	•	\odot

[⊙] AvailableStandard

• ESR (Series Resistance Rs) vs Standard Frequency, Vibration Mode & Codes

Frequency Range	ESR Max	Code	Vibration Mode	Code
(MHz)	(Ω)			
15.000 - 19.999	80	0	AT Fund	A
20.000 - 29.999	60	1	AT Fund	A
30.000 - 40.000	40	4	AT Fund	A

Marking

 $Frequency + M \ (MHz) + \ Date \ code \ (\ Year \ Code + Month \ Code \)$

NEWXTAL (Company Brand)

Year Code:

2001	2002	2003	2004	2005	2006	2007	2008	2009	2010	2011	2012
1	2	3	4	5	6	7	8	9	10	11	12

Month Code:

Jan	Feb.	Mar	April	May	June	July	Aug.	Sept	Oct	Nov	Dec
A	В	С	D	Е	F	G	Н	Ι	J	K	L

For Example:

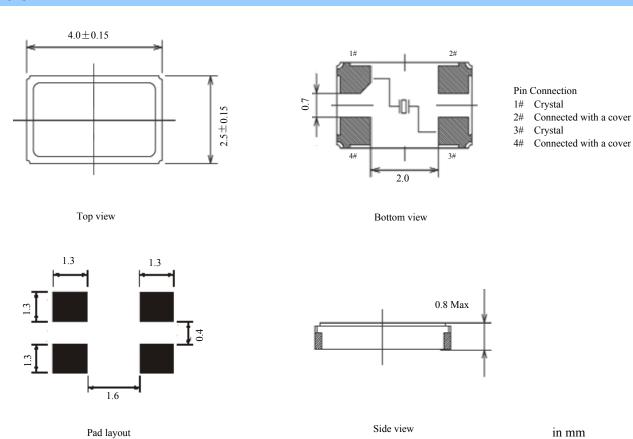
26.000M6A NEWXTAL

Ordering Information

SMD	Terminal	Size	Drive Level	Load Capacitance	Operating Temperature	Frequency Tolerance	Frequency Stability	ESR	Vibration Mode	Frequency	Lead-free	Packing
			(µW)	(pF)	(℃)	(ppm)	(ppm)	(Ω)		(MHz)		
SMD Crystal	0=2 Pads 1=4 Pads	D=4.0x2.5					xx.xxxM	LF	TR			
			100	16	-10 to +60	<u>+</u> 10	<u>+</u> 10	60	AT Fund		Lead-free	Tape & reel
s	1	D	A	D	A	P	P	1	A		LF	TR

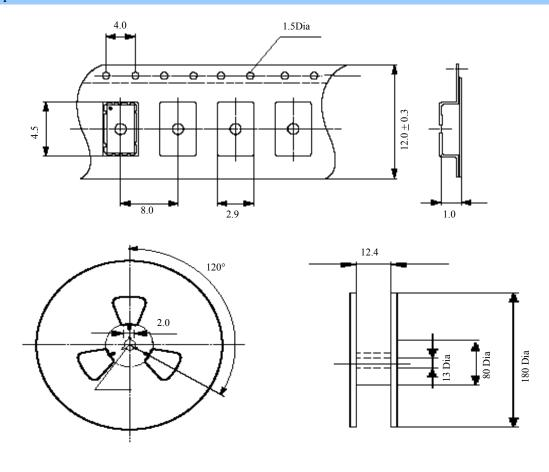
For Example: S1DADAPP1A-26.000MLF/TR

Dimensions



Website: www.newxtal.com Email: hkcrystal@incnets.com

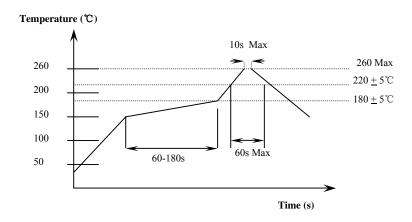
Taping Specification



* Reel Quantity: 1,000pcs

in mm

Reflow Soldering Profile



NEWXTAL - New Crystal World

Website: www.newxtal.com Email: hkcrystal@incnets.com