

Pin Type Crystal - 11.0 x 4.65 x 2.2mm

Features

Low cost & wide applications Tight tolerance and Stability RoHS compliant

General Specification

Туре	HC-49S - H2.2
Frequency Range	3.200MHz to 90.000MHz
Frequency Tolerance at 25 °C	<u>+</u> 30ppm *
Frequency Stability	<u>+</u> 50ppm *
Operating Temperature	-10°C to +60°C *
Load Capacitance	6pF to 32pF / Series
Shunt Capacitance	7pF max *
Storage Temperature	-40°C to +85°C *
Drive Level	100μW *
Aging	<u>+</u> 5ppm max first year *

^{*} Can be changed according to Customer's requirement.

Drive Level Codes (μW)

A = 100	B = 200	D = 50	E = 300	G = 500	I = 10
Λ 100	D 200	D 50	L 300	0 300	1 10

Load Capacitance Codes

12pF = A	12.5pF = B	14pF = C	16pF = D	17pF = E	18pF = F
20pF = G	= G $25pF = H$ $30pF = I$		32pF = J	33pF = K	Series = L
13pF = M	27pF = N	50pF = O	10pF = P 15pF = Q		22pF = R
15.8pF = S	S $8.5pF = T \qquad 8.2pF = U$		40pF = V	9pF = W	11pF = X
13.8pF = Y	19.6pF = Z	6pF = a	7pF = d	8pF = e	19pF = f

• Operating Temperature Codes (°C)

A = -10 to +60	B = -20 to +70	C = -10 to +70	I = -40 to +85	X = -30 to +80	W = -10 to +50
------------------	------------------	------------------	------------------	------------------	------------------

• Frequency Tolerance & Frequency Stability Codes (ppm)

l	P = +10	S = +20	T = +30	U = +50	V = +100	W = +5
	1 <u>-</u> 10	5 <u></u> 20	1 -50	<u> -</u> 50	<u> </u>	,, <u>-</u> -3

Pls contact us for the parameters you could not find in these tables.

• Frequency Stability vs. Operating Temperature

	<u>+</u> 10ppm	<u>+</u> 20ppm	<u>+</u> 20ppm <u>+</u> 30ppm		<u>+</u> 100ppm
-10°C- +60°C	\odot	\odot	•	\odot	\odot
-10°C- +70°C	·	\odot	•	·	\odot
-20°C- +70°C	\odot	\odot	•	•	\odot
-40°C- +85°C			\odot	•	\odot

⊙ Available

• Standard

• ESR (Series Resistance Rs) vs Standard Frequency, Vibration Mode & Codes

Frequency Range	ESR Max	Code	Vibration Mode	Code
(MHz)	(Ω)			
3.200 - 3.579	250	a	AT Fund	A
3.580 - 4.000	150	1	AT Fund	A
4.001 - 5.000	120	2	AT Fund	A
5.001 - 6.000	100	0	AT Fund	A
6.001 - 7.000	80	2	AT Fund	A
7.001 - 8.000	60	4	AT Fund	A
8.001 - 9.999	60	1	AT Fund	A
10.000 - 13.999	50	2	AT Fund	A
14.000 - 35.328	40	4	AT Fund	A
24.000 - 34.999	100	b	3rd OT	a3
35.000 - 90.000	80	0	3rd OT	a3

Marking

Frequency + N (Company brand: Newxtal) + Date code (Year Code + Month Code)

Year Code:

	2001	2002	2003	2004	2005	2006	2007	2008	2009	2010	2011	2012
ľ	1	2	3	4	5	6	7	8	9	10	11	12

Month Code:

Jan	Feb	March	April	May	June	July	Aug	Sept	Oct	Nov	Dec
A	В	С	D	Е	F	G	Н	I	J	K	L

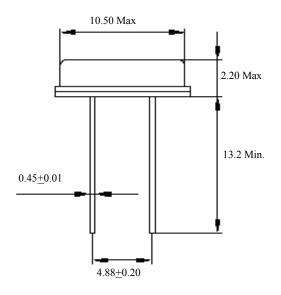
For Example: 8.000N6I

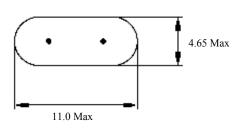
Ordering Information

A	G	A	Т	Т	4	E	A		LF	
100	20	-10 to +60	<u>+</u> 30	<u>+</u> 30	60		AT Fund		Lead-free	
	See Tables						See Table	xx.xxxM	LF	Blank=bulk
(µW)	(pF)	$(^{\circ}\!$	(ppm)	(ppm)	(Ω)			(MHz)		
Drive Level	Load Capacitance	Operating Temperature	Frequency Tolerance	Frequency Stability	ESR	Туре	Vibration Mode	Frequency	Lead-free	Packing

For Example: AGATT4EA-8.000MLF

Dimensions



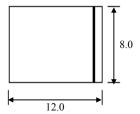


in mm

NEWXTAL - New Crystal World

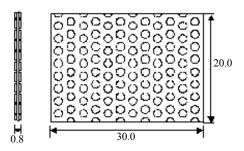
Bulk Packing Specification

1. Plastic Bag:



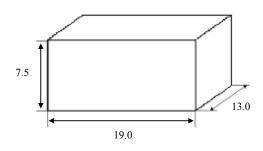
A plastic bag contains: 200pcs

2. Bubbles Bag



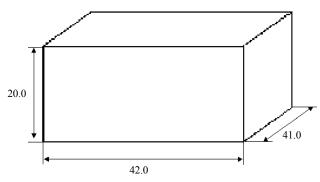
A bubbles bag contains: 10 plastic bags - 2,000pcs

3. Inside Paper Box



An inside box contains: 1 bubbles bag - 2,000pcs

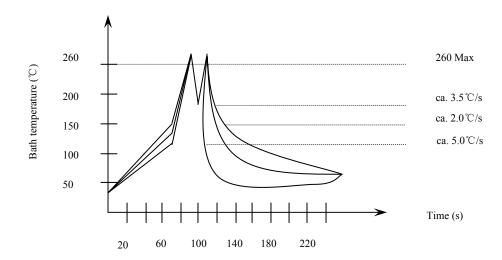
4. Outside Paper Carton



An outside carton contains: 10 inside boxes - 20,000pcs

in cm

• Wave Soldering Profile



NEWXTAL - New Crystal World