

## Pin Type Crystal - 7.0 x 8.0 x 3.6mm

#### • Features

Low cost & wide applications

Tight tolerance and Stability

RoHS compliant

#### • General Specification

Туре	UM-1 SMD ( Clip )
Frequency Range	8.000MHz to 200.000MHz
Frequency Tolerance at 25°C	<u>+</u> 30ppm *
Frequency Stability	<u>+</u> 50ppm *
Operating Temperature	-10°C to +60°C *
Load Capacitance	6pF to 32pF / Series
Shunt Capacitance	7pF max *
Storage Temperature	-40°C to +85°C *
Drive Level	100µW *
Aging	$\pm$ 5ppm max first year *

\* Can be changed according to Customer's requirement.

## • Drive Level Codes (µW)

A = 100	B = 200	D = 50	E = 300	G = 500	I = 10

#### • Load Capacitance Codes

12pF = A	12.5pF = B	14pF = C	16pF = D	17pF = E	18 pF = F
20pF = G	25pF = H	30pF= I	32 pF = J	33 pF = K	Series = L
$13 \mathrm{pF} = \mathrm{M}$	27 pF = N	$50 \mathrm{pF} = \mathrm{O}$	10 pF = P	15 pF = Q	22pF = R
15.8 pF = S	8.5pF = T	$8.2 \mathrm{pF} = \mathrm{U}$	$40 \mathrm{pF} = \mathrm{V}$	9pF = W	11pF = X
13.8pF = Y	19.6pF = Z	6pF = a	7pF = d	8pF = e	19pF = f

#### • Operating Temperature Codes (°C)

A = -10 to $+60$	B = -20 to $+70$	C = -10 to $+70$	I = -40  to  +85	X = -30 to $+80$	W = -10 to $+50$

## • Frequency Tolerance & Frequency Stability Codes (ppm)

P = +10 $S = +20$ $T = +30$ $U = +50$ $V = +100$ $W = +5$		-		-	-	
	$P - \pm 10$	$5 - \pm 20$	$1 - \pm 30$	0 .00	$v - \pm 100$	$W - \pm 3$

Pls contact us for the parameters you could not find in these tables.

# Quartz Crystal - UM-1 SMD ( Clip )

## • Frequency Stability vs. Operating Temperature

	<u>+</u> 10ppm	<u>+</u> 20ppm	<u>+</u> 30ppm	<u>+</u> 50ppm	<u>+</u> 100ppm
-10°C-+60°C	$\odot$	$\odot$	•	$\odot$	$\odot$
-10°C-+70°C	$\odot$	$\odot$	•	$\odot$	$\odot$
-20°C-+70°C	$\odot$	$\odot$	•	•	$\odot$
-40°C-+85°C			$\odot$	•	$\odot$

⊙ Available

• Standard

## • ESR (Series Resistance Rs) vs Standard Frequency, Vibration Mode & Codes

Frequency Range	ESR Max	Code	Vibration Mode	Code
(MHz)	$(\Omega)$			
8.000 - 9.999	60	4	AT Fund	А
10.000 - 50.000	50	2	AT Fund	А
38.000 - 100.00	80	0	3rd OT	a3
75.000 - 175.00	150	а	5th OT	a5
100.000 - 200.00	100	b	7th OT	a7

#### • Marking

#### Frequency + M (MHz) + Date code ( Year Code + Month Code )

#### NEWXTAL (Company brand)

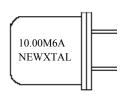
Year Code:

2001	2002	2003	2004	2005	2006	2007	2008	2009	2010	2011	2012
1	2	3	4	5	6	7	8	9	10	11	12

#### Month Code:

Jan	Feb	March	April	May	June	July	Aug	Sept	Oct	Nov	Dec
А	В	С	D	Е	F	G	Н	Ι	J	K	L

For Example:



# Quartz Crystal - UM-1 SMD ( Clip )

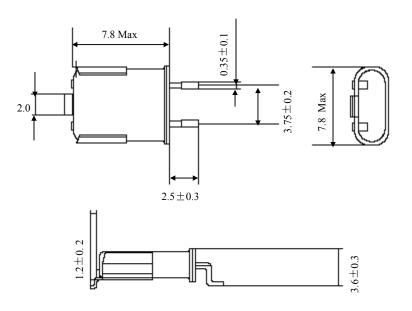
## Ordering Information

Drive Level	Load Capacitance	Operating Temperature	Frequency Tolerance	Frequency Stability	ESR	Туре	Vibration Mode	Frequency	Lead-free	Packing
(µW)	(pF)	(°C)	(ppm)	(ppm)	(Ω)			(MHz)		
	See Tables					Q = UM-1 SMD	See Table	xx.xxxM	LF	TR
100	20	-10 to +60	<u>+</u> 30	<u>+</u> 30	60		AT Fund		Lead-free	Tape & reel
A	G	A	Т	Т	4	Q	A		LF	TR

For Example:

AGATT4QA-8.000MLF/TR

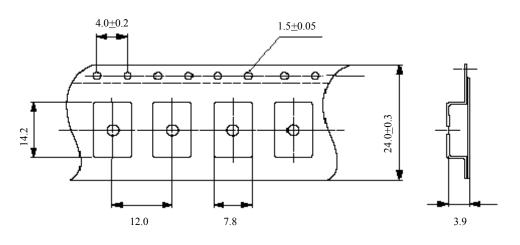
## • Dimensions

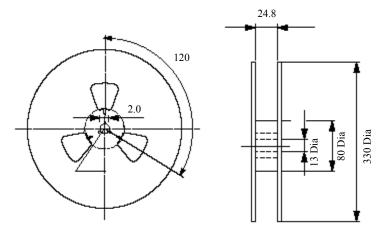


in mm

# Quartz Crystal - UM-1 SMD ( Clip )

## • Taping Specification





\* Reel Quantity: 1,000pcs

#### in mm

#### • Wave Soldering Profile

Bath temperature ( $^{\circ}C$ )

